BEST PRACTICES

INNOVATIVE DUAL PRESSURE CONTROL IMPROVES EFFICIENCY

By Ron Marshall for the Compressed Air Challenge®



RESSUR

► Grand Manufacturing, a small community owned Canadian agricultural products manufacturer, has upgraded their compressed air system as a result of a production expansion, yet increased the compressed air energy efficiency 61% by consolidating their system and implementing an innovative dual pressure control strategy.

Smaller Project Originally Considered


The project originally started as a routine request for a financial incentive to support the installation of a more efficient VSD controlled compressor instead of using a less efficient load/unload compressor to supply a new laser cutting machine being installed in the facility. The laser compressed air load profile is variable due to the variety of items being cut for production purposes. This type of profile is a good fit for a variable speed drive compressor and something that qualifies for Manitoba Hydro's Performance Optimization Program grants. One fairly unique requirement for this system was the pressure; the laser required a supply pressure of 200 psi for special cutting operations. For this reason Grand Manufacturing selected a screw compressor with a discharge pressure rating of 215 psi and planned to run the system at that level, which was similar to their two other existing laser systems.

As a basic customer service Manitoba Hydro visits the customer's site and assesses the characteristics of systems consuming significant energy. As part of this service a compressed air scoping audit was done on the existing compressed air system in the plant because an energy project was imminent. Data loggers were installed on the system for a week and a system baseline developed to assess how the system is meeting the customer's needs and to gauge the efficiency. The scoping audit showed some interesting facts about the plant air supply. Two load/unload compressors had been previously installed as part of two existing laser setups, but these units were lightly

"By limiting the high pressure operation to 10% of the time using better pressure control, Grand Manufacturing lowered the average pressure from 200 psi down to 128 psi and achieved excellent savings due to this specific power reduction."

- Ron Marshall, Industrial Systems Officer, Manitoba Hydro

COMPRESSED AIR EST PRACTICES



Fundamentals of Compressed Air Systems WE (web-edition)



Learn the Basics of Compressed Air Baselining

Join Compressed Air Challenge for the next session of *Fundamentals of Compressed Air Systems WE* (webedition) coming in the Fall of 2013. Led by our experienced instructors, this web-based version of the popular *Fundamentals of Compressed Air Systems* training uses an interactive format that enables the instructor to diagram examples, give pop quizzes and answer student questions in real time. Participation is limited to 25 students. Please visit www.compressedairchallenge.org, to access online registration and for more information about the training.

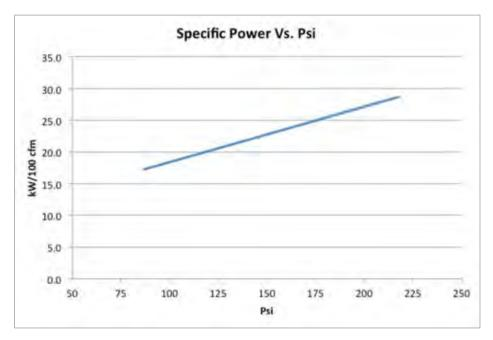
If you have additional questions about the new web-based training or other CAC training opportunities, please contact the CAC at info@compressedairchallenge.org

loaded and operating inefficiency due to a rapid cycling condition. The units were being run independently as separate systems and both were running at 200 psi. The average specific power, a measure of the kilowatt input per 100 cfm produced was a sky high 65 even though the compressors were rated at slightly less than 30 kW per 100 cfm.

Supplying air compressors as part of the purchase of compressed air powered laser cutting equipment is a common practice (often done with printing presses too). In this way the manufacturers of these very expensive machines can ensure they have enough compressed air of sufficient quality to work reliably. Unfortunately, the compressors are often supplied with little or no thought to how energy efficient the equipment will be. As a result, the storage receiver capacity required for efficient load/unload operation is often undersized or completely missing.

Analysis Finds Savings

Manitoba Hydro's analysis of the demand profile of both existing systems, and interviews with site personnel determined that the high pressure demand required for a specialized cutting operation only occurred about 10% of the time. Investigation of this demand determined that this was the only operation that required 200 psi compressed air pressure. The remaining time each laser could operate satisfactorily at 125 psi. Armed with this information Manitoba Hydro approached the customer with a proposal, to control the pressure so that the 200 psi pressure was generated only when special cutting operations were being performed. The rest of the time



Graph 1: Specific power increases with pressure

INNOVATIVE DUAL PRESSURE CONTROL IMPROVES EFFICIENCY

the pressure would be turned down to a lower level. Further to this the two old systems could be combined with the new VSD compressor to form a single well controlled three compressor system that would only require one or two running compressors. This would yield significant savings and better more reliable system operation.

Both Grand Manufacturing and Manitoba Hydro were concerned that the three compressors be properly coordinated whenever the pressure levels were changed. Since the compressor control programming required to adjust the pressure of all three compressors manually was somewhat complex there was a high probability that errors could be made that would affect the efficiency and effectiveness of the project. A simple way of setting the pressure levels was needed.

Some research was done into the specific electronic compressor control installed on all three compressors. Fortunately it was quickly determined that the controls had the capability of operating with two separate selectable pressure settings. Further research revealed that the pressure levels could be selected by closing an external contact, in this case a central switch. For Grand Manufacturing the switch was set up to normally select 125 psi operation, but when high pressure cutting operations are required the switch position is changed by the operator causing the second 200 psi pressure level to be used by all three compressors. After the cutting operations are completed the switch is returned to the normal position, lowering the pressure.

How the Savings Were Gained

A typical rule of thumb in the compressed air industry states that for every 2 psi increase in compressor discharge pressure the power requirement at the main compressor motor increases by 1 percent. For example, the manufacturer's data (Graph 1) shows the new VSD compressor installed at Grand Manufacturing has a specific power of 27.5 kW per 100 cfm at full load at 203 psi (14 bar). Decreasing the pressure to 116 psi

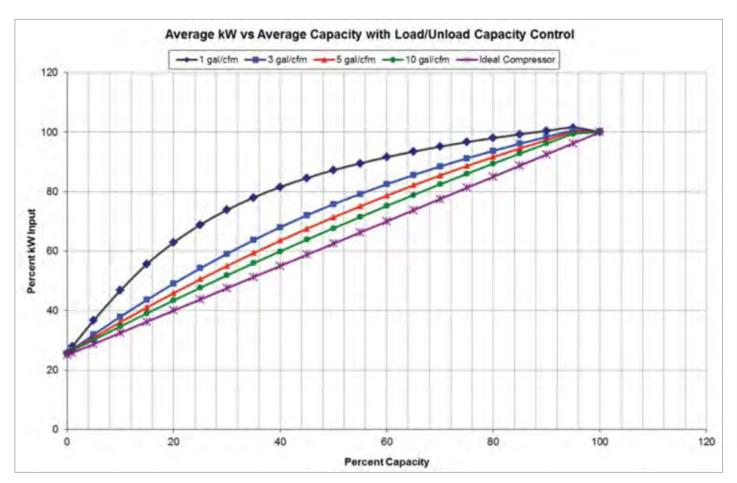


Chart 1: Lack of storage can cause compressor inefficiencies

08/13

COMPRESSED AIR BEST PRACTICES

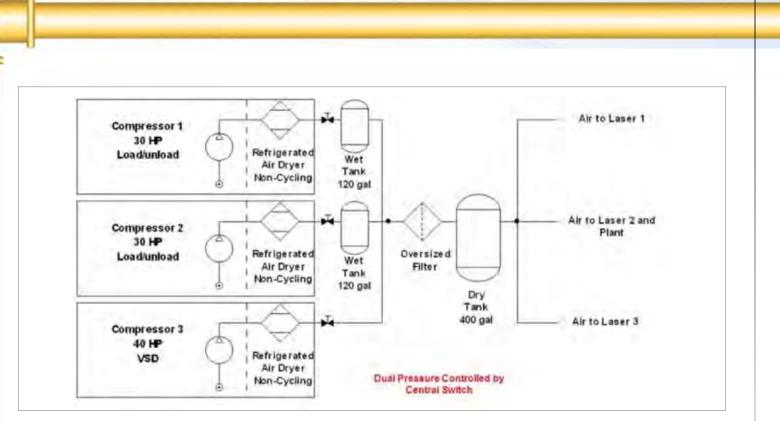


Figure 1: A third VSD compressor was added and systems were combined

FREE SUBSCRIPTION DIGITAL EDITION FREE WORLDWIDE I PRINT EDITION FREE TO U.S. SUBSCRIBERS



INNOVATIVE DUAL PRESSURE CONTROL IMPROVES EFFICIENCY

reduces the specific power to about 20 kW per 100 cfm, a 38% reduction. By limiting the high pressure operation to 10% of the time using better pressure control , Grand Manufacturing lowered the average pressure from 200 psi down to 128 psi and achieved excellent savings due to this specific power reduction. The compressors run cooler, eliminating nuisance high temperature trips and produce slightly more air at lower pressure levels.

The original system was made up of two independently operating compressors running in load/unload mode. These units had very small control receivers which were sized about 1 gallon per cfm compressor capacity. There were coalescing filters located between each compressor discharge and its associated receiver tank. The pressure bands on the compressors were set to about 10 psi wide as is typical for this type of compressor. The filters caused significant differential, effectively narrowing pressure band at the storage tanks and lessening the effectiveness in slowing down the compressor cycles so that the compressors could run more efficiently. As a result the compressors were short cycling.

As seen by Chart 1 the energy consumption of a lubricated screw compressor operating in load/unload mode with smaller storage varies greatly from the ideal condition, which would be a straight line drawn between 100% loading and zero compressed air output. The Grand Manufacturing compressors diverged significantly from the ideal because of the lack of storage capacity. In addition to this, because there were two running compressors operating independently, the inefficiencies were multiplied. By consolidating the systems, optimizing filters to decrease differential, increasing the amount of storage, and adding a third VSD controlled compressor, the efficiency of the two existing systems and the new one can be greatly improved. When system loading is at lower levels only the VSD compressor runs. When system loading is higher one of the two fixed speed compressors is run at full load, the most efficient point, while the VSD compressor supplies partial load (see Chart 2).

The addition of the new laser equipment increased the compressed air loading from a level of 75 cfm to an average of 120 cfm, however, the improvements to the system have decreased the system specific power from 65 kW/100 cfm down to a more acceptable 25 kW/100 a decrease of 61%. Had the third compressor been installed in the same manner as the previous existing units the

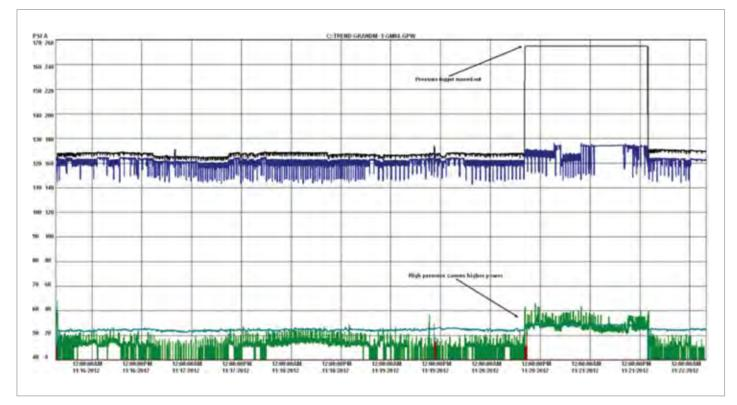


Chart 2: High Pressure is used only when required

08/13

COMPRESSED AIR BEST PRACTICES

Best Practices for Compressed Air Systems Second Edition



This 325 page manual begins with the considerations for analyzing existing systems or designing new ones, and continues through the compressor supply to the auxiliary equipment and distribution system to the end uses. Learn more about air quality, air dryers and the maintenance aspects of compressed air systems. Learn how to use measurements to audit your own system, calculate the cost of compressed air and even how to interpret utility electric bills. Best practice recommendations for selection, installation, maintenance and operation of all the equipment and components within the compressed air system are in bold font and are easily selected from each section.

energy consumption of three separate systems all running at 200 psi would have been much higher. The estimated energy savings over this worst case is about 270,000 kWh per year worth \$14,000 per year in electrical charges.

Can Your Compressors Operate in Dual Pressure Control?

There are a number of manufacturers that offer compressor controls that can achieve dual pressure levels, on a switch controlled basis or on a time schedule. If you compressor supplier isn't one of them a compressor controller by be able to control your system from a central point, effectively achieving the same type of solution. Check with your supplier to determine the possibilities.

This project was made successful by:

- Baselining the existing system to determine system efficiencies
- Innovative use of available dual pressure control to reduce the average pressure

- Increase of storage receiver capacity
- Reduction of filter pressure differential
- Combining three separate systems into one well controlled system
- Use of timely technical advice and financial incentive to complete the project

CAC Training Available

Projects like this can by yours for the taking, all you have to do is apply some knowledge gained from a CAC training seminar. There are pre-qualified instructors available to help you host your own seminar. More information on CAC's many instructors is at http:// www.compressedairchallenge.org/training/ instructors/ BP

To read more *Compressor Controls* articles, visit www.airbestpractices.com/technology/ compressor-controls

CAC® Instructor Profile

Ron Marshall

Industrial Systems Officer Manitoba Hydro 360 Portage Ave (6) Winnipeg, MB R3C2P4 Canada Ph: 204-360-3658 rcmarshall@hydro.mb.ca



Ron Marshall C.E.T, C.E.M, has been employed with Manitoba Hydro, the crown owned electricity and gas utility in Manitoba, Canada since 1977. He is a Certified Engineering Technologist and has received certification as an Energy Manager, Demand Side Management and Measurement and Verification Professional through the Association of Energy Engineers.

Ron was the first Canadian participant to qualify as a DOE AIRMaster+ specialist. Ron has worked in the industrial compressed air field since 1995 as an Industrial Systems Officer for Manitoba Hydro's Customer Engineering Services Department. Ron is Manitoba Hydro's industrial compressed air systems expert and his efforts contribute to the utility's Power Smart Performance Optimization program, a utility incentive program that supports industrial customer energy audits and electrical and gas efficiency projects. Ron is a member of the Compressed Air Challenge's Project Development Committee and Chair of CAC's Marketing working group. Ron is a frequent contributor to various CAC related magazine articles.